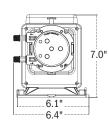
S420 SERIES SPECIFICATIONS

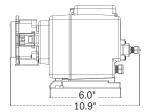
STENNER PUMPS

S34 Models

Shipping Weight 9 lbs (3.7 kg)







AGENCY LISTINGS







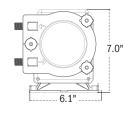


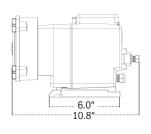


S44 Models

Shipping Weight 9 lbs (3.7 kg)



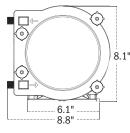


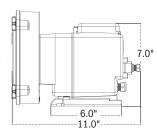


\$54 Models

Shipping Weight 14 lbs (6.3 kg)







FEATURES

- · Controlled manually or by a 4-20mA input signal
- · 20mA response is scalable to 25% of maximum speed
- · Backup pump capability
- · Leak detection with dedicated output relay
- · Standby input option to stop or start pump remotely
- · Dedicated output relay for run verification
- \cdot LED indicator lights
- · Totally enclosed housing, NEMA 4X
- · 2 year warranty
- · Self-priming, does not lose prime or vapor lock
- · Pumps off-gassing solutions and can run dry
- · 3-point roller design assists with anti-siphon
- · Simple tube replacement
- · Output reproducibility

SPECIFICATIONS

 $\textbf{Flow Rate Output Control} \ 4\text{-}20\text{mA input signal or manual}$

Reproducibility ±2%

Maximum Working Pressure 25 psi (1.7 bar), 100 psi (6.9 bar)

Maximum Operating Temperature 104°F (40°C)

Maximum Suction Lift 25 ft (7.6 m) vertical lift, based on water

Motor Type Brushless DC motor

Shaft rpm (average maximum) 45

Duty Cycle Continuous

Maximum Viscosity 1500 Centipoise

Motor Voltage (Amp Draw)

120V 60Hz 1PH (0.6), 230V 60Hz 1PH (0.3), 230V 50Hz 1PH (0.3)

Power Cord Type

120V 60Hz SJTOWA, 230V 60Hz SJTOWA, 230V 50Hz H05RN-F

Power Cord Plug End

120V 60Hz 5-15P, 230V 60Hz 6-15P, 230V 50Hz CEE7/7

Power Cord Length 6 ft (1.8 m)

Classification Indoor/Outdoor

This information is not intended for specific application purposes. Stenner Pump Company reserves the right to make changes to prices, products, and specifications at any time without prior notice.

FSPECS4 050825

S420 SERIES SPECIFICATIONS



MATERIALS OF CONSTRUCTION

All Housings Polycarbonate

Pump Tube (\$34, \$54) Santoprene* (FDA approved), or Versilon* (\$44) Santoprene* (FDA approved)

Check Valve Duckbill (\$34) Santoprene® (FDA approved), or Pellethane®

Ball Check Valve Components (\$44, \$54)

- Ceramic ball (FDA approved); Tantalum spring; FKM seat & O-ring OR
- Ceramic ball (FDA approved); Stainless steel spring; EPDM seat; Santoprene® O-ring

Pump Head Rollers (\$34, \$44) Polyethylene (\$54) Polycarbonate

Pump Head Guide Rollers (\$44, \$54) Polyethylene

Roller Bushings (\$34, \$44) Oil impregnated bronze

Roller Ball Bearings (\$54) Stainless steel

Suction/Discharge Tubing, Ferrules Polyethylene (FDA approved)

Tube Fittings, Injection Fittings PVC or Polypropylene (both NSF listed)

Connecting Nuts PVC or Polypropylene (both NSF listed)

3/8" Adapter (S34) PVC or Polypropylene (both NSF listed)

Suction Line Strainer and Cap PVC or Polypropylene (both NSF listed); ceramic weight

All Fasteners Stainless steel

Pump Head Latches (\$34) Polypropylene

Pump Head Thumb Screws (\$44, \$54) Stainless steel; PVC

Pump Head Support and Transition Sleeve (\$44, \$54) Santoprene®

Tube Pull (\$44, \$54) PVC

Leak Detect Components (S34) Hastelloy® (S44, S54) Hastelloy®; Stainless steel

NOTE: Refer to the chemical guide for material compatibility.

Santoprene" is a registered trademark of Celanese International Corporation. Versilon" is a registered trademark of Saint-Gobain Performance Plastics. Pellethane" is a registered trademark of Lubrizol Advanced Materials, Inc. Hastelloy" is a registered trademark of Haynes International, Inc. .

ACCESSORIES

S34 MODELS

- 3 Connecting Nuts 1/4" or 3/8"
- 3 Ferrules 1/4" or 6 mm Europe
- 1 Injection fitting 25 psi (1.7 bar) max. or Duckbill check valve 100 psi (6.9 bar) max.
- 1 Weighted suction line strainer 1/4", 3/8" or 6 mm *Europe*
- 1 20' Roll of suction/discharge line 1/4" or 3/8", white, UV black or 6 mm white Europe
- 1 Additional pump tube
- 2 Additional latches
- 1 Mounting bracket
- 1 Manual

S44, S54 MODELS

- 3 Connecting nuts 3/8"
- 1 Ball check valve
- 1 Weighted suction line strainer 3/8"
- 1 20' Roll of suction/discharge line 3/8", white or UV black
- 1 Additional pump tube
- 1 Mounting bracket
- 1 Manual

FLOW RATE OUTPUTS

25 psi (1.7 bar) maximum

Item Number Prefix	Pump Tube	Turndown 4-20mA	Turndown Manual Mode	Gallons per Day	Gallons per Hour	Ounces per Hour	Ounces per Minute	Liters per Day	Liters per Hour	Milliliters per Hour	Milliliters per Minute
\$3403	3	100:1	20:1	40.0	1.67	213.0	3.56	151.0	6.31	6309.0	105.0
S3404	4	100:1	20:1	60.0	2.50	320.0	5.33	227.0	9.46	9464.0	158.0
S3405	5	100:1	20:1	85.0	3.54	453.0	7.56	322.0	13.41	13407.0	223.0
S445X	5X	100:1	20:1	150.0	6.25	800.0	13.33	568.0	23.66	23659.0	394.0
S545G	5G	100:1	20:1	315.0	13.13	1680.0	28.00	1192.0	49.68	49684.0	828.0

Approximate outputs @ 50/60Hz -

100 psi (6.9 bar) maximum

Item Number Prefix	Pump Tube	Turndown 4-20mA	Turndown Manual Mode	Gallons per Day	Gallons per Hour	Ounces per Hour	Ounces per Minute	Liters per Day	Liters per Hour	Milliliters per Hour	Milliliters per Minute
\$3401	1	100:1	20:1	5.0	0.21	27.0	0.44	19.0	0.79	789.0	13.0
S3402	2	100:1	20:1	17.0	0.71	91.0	1.51	64.0	2.68	2681.0	45.0
S3407	7	100:1	20:1	40.0	1.67	213.0	3.56	151.0	6.31	6309.0	105.0
S447X	7X	100:1	20:1	60.0	2.50	320.0	5.33	227.0	9.46	9464.0	158.0
S547G	7G	100:1	20:1	125.0	5.21	667.0	11.11	473.0	19.72	19716.0	329.0

Approximate outputs @ 50/60Hz

